

THEHANFORDSITE

Hanford Site Outlook 2019 Tri-Cities Regional Economic Outlook

Brian Vance, Manager, U.S. Department of Energy Hanford Site





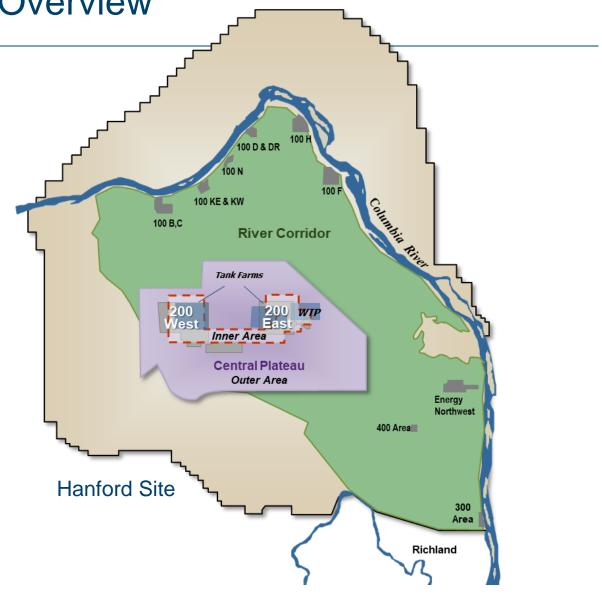
Hanford Cleanup Overview

Three components

- Tank Waste
- Central Plateau
- River Corridor

Cleanup work

- Safely manage & treat tank waste
- Treat contaminated groundwater
- Demolish facilities
- Remove contaminants near the Columbia River





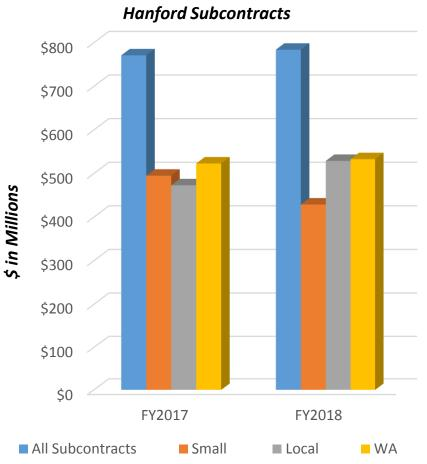




Economic Impact

- Hanford budget ~\$2.4B/year
- 2020 budget
- DOE prime contractors reported nearly \$785M of subcontracting in fiscal year 2018
- Over 9,000 DOE federal and contractor employees
- Managing contract transitions












Richland Operations Office Progress & Priorities









K West Reactor Basin sludge retrieval










Richland Operations Office Progress & Priorities



















Office of River Protection Progress

- A/AX Tank Farms preparing for retrievals
- Interim surface barrier installed at SX Tank Farm
- New cover installed at Liquid Effluent Retention Facility





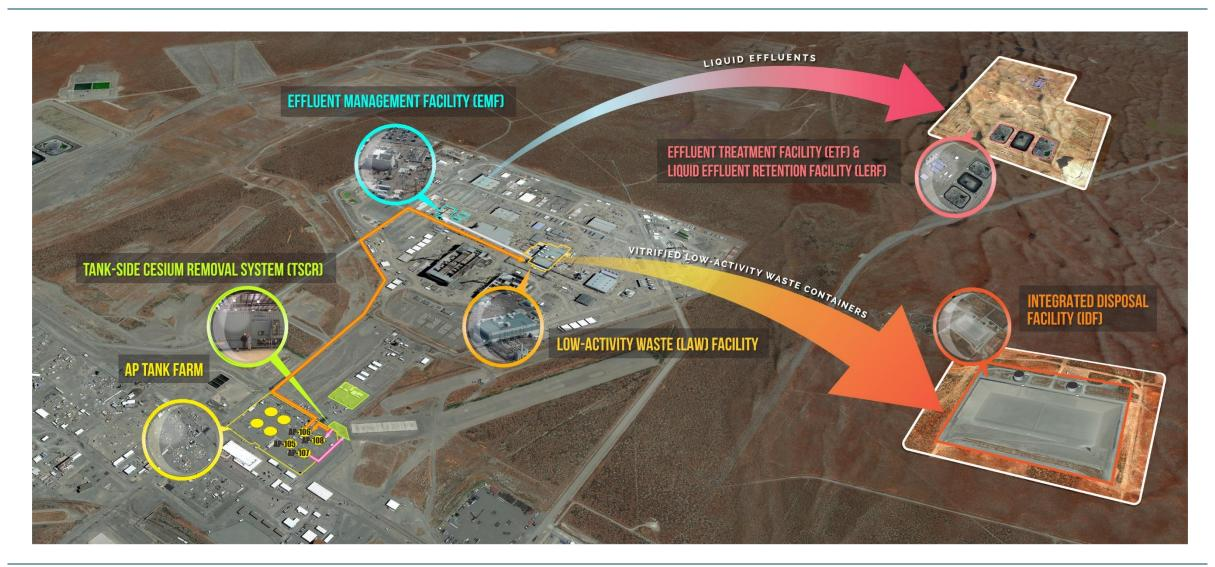








Transition to Hanford DFLAW Operations










Future Workforce

- Nearly 60 percent of Hanford's workforce is 50 or older
- 35 percent of workforce retirement-eligible within 5 years
- Partnering with area schools & universities
- Hosting annual community forum builds awareness of workforce needs
- Opportunities for professionals and craft members





















Visit Hanford.gov to learn about

- News on Hanford Cleanup
- Opportunities to provide comment on decisions
- Public events & cleanup tours

Follow us on Facebook & Twitter

- @HanfordSite & @RiverProtection
- www.facebook.com/riverprotection
- www.facebook.com/hanfordsite







